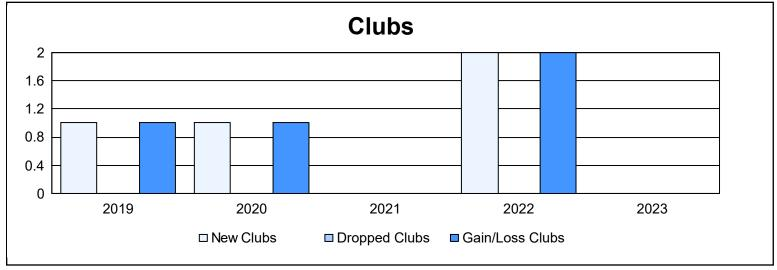
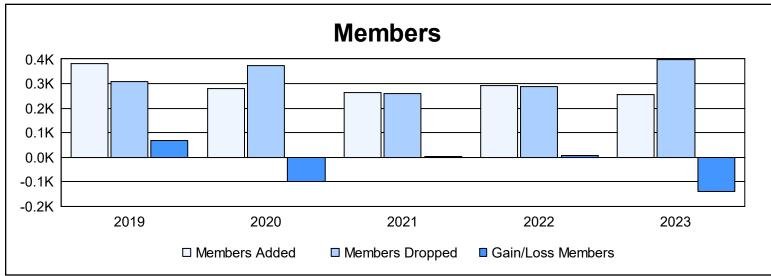
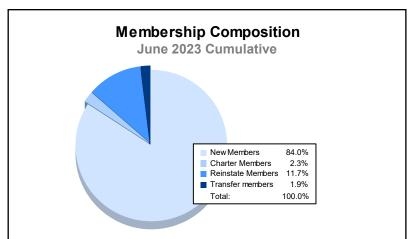
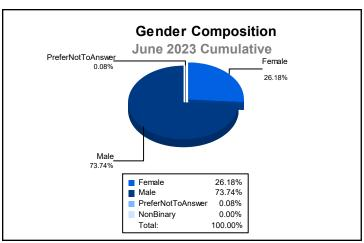
District 300B 5 As of June 2023 Cumulative

Year	New Clubs	Dropped Clubs	Gain/ Loss Clubs	New Members	Charter Members	Reinstate Members	Transfer Members	Total Member Added	Total Members Dropped	Gain/ Loss Members
2018-2019	1	0	1	336	33	5	6	380	310	70
2019-2020	1	0	1	206	37	20	15	278	375	-97
2020-2021	0	0	0	232	6	16	8	262	259	3
2021-2022	2	0	2	204	67	14	8	293	288	5
2022-2023	0	0	0	216	6	30	5	257	397	-140
Average	1	0	1	239	30	17	8	294	326	-32









MBR0065 Page 2 of 2 5/10/2024 0:29:42PM